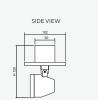
Accessories - Remote Lamp | RCD Series (Single Lamp)

Model: RCD 220-109

Recessed Ceiling Mounted (R)



Dimensions (mm) FRONT VIEW



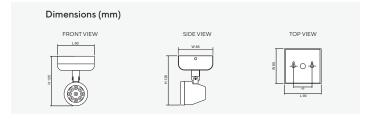


Product Overview

The Remote Lamp model RCD Series (Single Lamp) is available in three installation types: recessed, ceiling, or wall-mounted. This lamp allows you to adjust the direction of the light in two ways, to the left and right, with an approximate range of 180 degrees. It can also be tilted up and down at an angle of about 45 degrees in practical installation. It works in conjunction with LED MR16 GU5.3 bulbs and receives electrical power from the Central Battery Systems, which operate at 220VAC. In the event of a power outage, it provides emergency lighting for safety purposes.

Surface Ceiling Mounted (C)





Technical Specifications

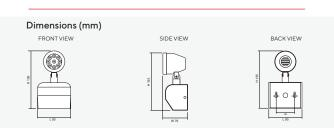
Operating Temperature	10 to 50°C
, , ,	
Input Voltage	220 - 240VAC/ 50Hz
LED Lamp Power	9W
Luminous Intensity	810 lm
Bulb Type	LED MR16
Base	GU5.3
Color Temperature	Warm White (3000K ± 250K)
	Daylight (6000K ± 250K)
Color Rendering Index	>80
Lamp Life Time	50,000 Hrs
Rated Beam Angle	50Deg
Degree of Protection	IP20
Dimension LxWxH	- Recessed Ceiling 110 x 102 x 130 mm
	-Surface Ceiling 90 x 85 x 125 mm
	- Surface Wall 90 x 76 x 155 mm
Material	Electro-galvanized steel sheet 1mm.
	thick with epoxy powder coating
Weight	- Recessed Ceiling 0.44 Kg
	- Surface Ceiling 0.36 Kg
	- Surface Wall 0.38 Kg
Hole cut LxW	- Recessed Ceiling L90 x W55 mm
	- Surface Ceiling -
	- Surface Wall -

Recessed/Surface Ceiling/

Surface Wall

Surface Wall Mounted (W)





Mounted